

### Thursday, July 20, 2017

### FX Themes/Strategy/Trading Ideas

- Despite slightly firmer UST yields, the greenback closed mixed on Tuesday, firming slightly against the EUR on cited profit taking ahead of the ECB meeting while the cyclicals continued to edge higher (both against the USD as well as across the board) amid positive global equities/commodities. Elsewhere, cited cross selling pulled the USD-JPY lower by late NY.
- Today, the ECB policy meeting (1145 GMT) and Draghi's press conference (1230 GMT) will be scrutinized for any nuanced cues from the central bank's forward guidance, especially after Draghi's Sintra speech in late June. Specifically, investors may watch for any tweaks to the language regarding the readiness to further increase the asset buying program. Elsewhere, the BOJ MPC (Kuroda scheduled for 0630 GMT) also concludes today but no change in policy parameters is expected but forward guidance is expected to remain sufficiently accommodative.
- The US data stream meanwhile included weekly initial claims as well as the Philly Fed while UK June retail sales are also on tap. In Asia, Bank Indonesia is expected to remain static at 4.75%.
- With the RBA having joined the fray against the Fed and global sentiment sanguine, the positive cyclical narrative within G10 may continue to gain traction in the near term. Immediate risks are expected to rest with the Aussie labor market numbers this morning @ 0130 GMT. Overall, we think markets remain at a crossroads of sorts with the DXY still likely to contemplate the 94.00 support.

### **Asian FX**

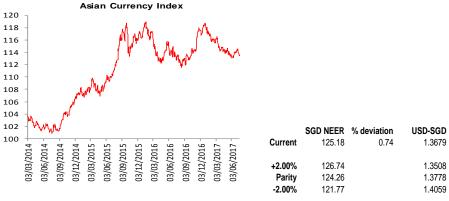
- The dollar also found some stability overnight against EM FX overnight and USD-Asia may be slightly range bound to supported ahead of headline risks later in the global session. On the net portfolio inflow front in Asia, the KRW is seen relatively more supported while improvements continue to be demonstrated for the IDR and MYR. Meanwhile, the PHP is still perceived to be relatively vulnerable with the THB deemed slightly rich. Overall, expect the ACI (Asian Currency Index) to be slightly range bound in the interim despite the FXSI (FX Sentiment Index) heading lower within Risk-On territory on Wednesday.
- SGD NEER: With the broad dollar mixed to supported slightly, the SGD NEER is softer on the day at around +0.69% above its perceived parity (1.3778) this morning. NEER-implied USD-SGD thresholds are a touch

Treasury Research & Strategy

Emmanuel Ng +65 6530 4073 ngcyemmanuel@ocbc.com

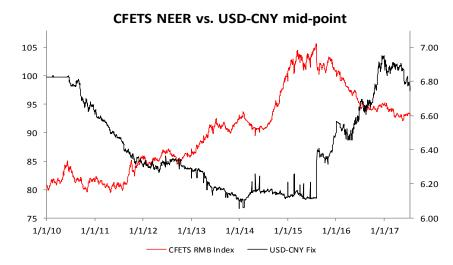


firmer with +0.50% estimated at 1.3710, +0.80% at 1.3669 and +1.00% at 1.3641. Pending event risks later today, we'd expect the NEER to bounce within +0.50% and +0.80%.



Source: OCBC Bank

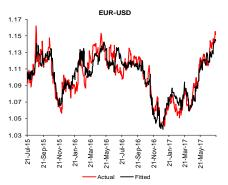
 CFETS RMB Index: This morning, the USD-CNY mid-point fell rose slightly to 6.7464 from 6.7451 on Wednesday, leaving the CFETS RMB Index lower on the day at 92.98 from 93.01 yesterday.



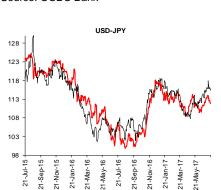
Source: OCBC Bank, Bloomberg



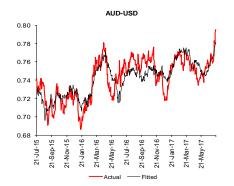
G7



Source: OCBC Bank



Source: OCBC Bank



Source: OCBC Bank



Source: OCBC Bank

- **EUR-USD** The ECB meeting today may well prove to be a near term junction for the EUR-USD with investors likely to be in a wait-and-see mode in the interim. Meanwhile, short term implied valuations remain relatively underpinned and topside way points at 1.1616 (03 May 2016), 1.1714 (24 May 2015), and 1.1806 (200-week MA) still bear watching. Any "disappointment" from Draghi however risks a retracement to 1.1470.
- USD-JPY Short term implied valuations for the USD-JPY continue to remain top heavy in the current environment despite dovish expectations surrounding the BOJ MPC later today. Technically, the pair continues to hover in close proximity of the converging 55-day MA (111.94), the 200-day MA (111.93) and the 100-day MA (111.75) and a sustained violation of this neighborhood may set the pair up for a further descent.
- AUD-USD Neutral to slightly better than expected Aussie labor market numbers this morning may continue to keep the AUD-USD afloat in the near term and may continue to restrain dips in the pair. Short term implied valuations meanwhile remain steady after firming post-RBA minutes. Immediate psychological ceiling rests at 0.8000 with 0.7900 a near term support.

 GBP-USD Apart from potential spillover effects from the EUR today, look also towards June retail sales numbers (0830 GMT) for domestic cues. Short term implied valuations (note dented hawkish BOE expectations) are still looking top heavy at this juncture and immediate support may be expected on approach of 1.3000 before 1.2970.

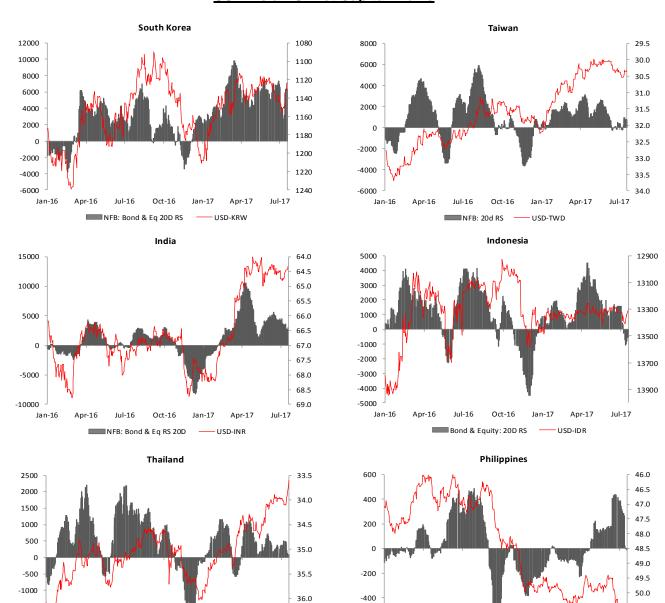




 USD-CAD A supportive crude backdrop coupled with sanguine risk appetite levels and better than expected May manufacturing sales continued to see the USD-CAD probing the 1.2600 floor (note major support at 1.2500) again on Wednesday. To boot, note that short term implied valuations continue to search lower ahead of the Canadian June CPI data tomorrow.

Source: OCBC Bank

#### **USD-Asia VS. Net Capital Flows**



36.5

Jul-17

-600

Jan-16

Apr-16

Jul-16

Oct-16

■ NFB: RS20

Jan-17

USD-PHP

Jul-16

Oct-16

Net bond & equity WTD RS20

Jan-17

Apr-17

-1500

-2000

Jan-16

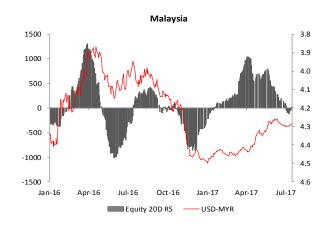
Jul-17

Apr-17

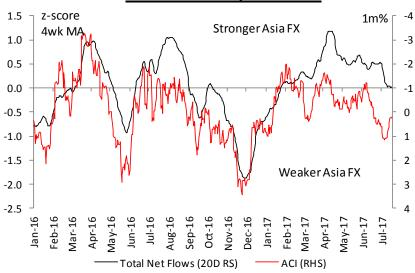
50.5

51.0

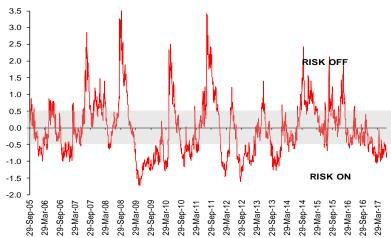




## **ACI VS. Net Capital Flows**



## **FX Sentiment Index**



Source: OCBC Bank



				<u>1</u>	IM Co	<u>orrela</u>	<u>ation</u>	<u>Matr</u>	<u>'ix</u>			
Security	DXY	USGG10	CNY	SPX	MSELCA	CRY	JPY	CL1	VIX	ITRXEX	CNH	EUR
DXY	1	-0.629	0.953	-0.38	-0.665	-0.9	-0.356	-0.885	0.147	-0.443	0.944	-0.99
CNY	0.953	-0.541	1	-0.528	-0.74	-0.899	-0.267	-0.876	0.241	-0.254	0.983	-0.914
CNH	0.944	-0.553	0.983	-0.512	-0.725	-0.912	-0.227	-0.893	0.222	-0.295	1	-0.909
CAD	0.927	-0.647	0.912	-0.56	-0.728	-0.897	-0.383	-0.859	0.318	-0.427	0.924	-0.897
SGD	0.922	-0.43	0.961	-0.647	-0.833	-0.87	-0.107	-0.863	0.401	-0.168	0.957	-0.866
CCN12M	0.884	-0.405	0.885	-0.683	-0.864	-0.828	-0.15	-0.808	0.454	-0.168	0.864	-0.834
CHF	0.867	-0.414	0.8	-0.094	-0.407	-0.692	-0.167	-0.745	-0.108	-0.315	0.77	-0.872
THB	0.586	0.109	0.667	-0.812	-0.827	-0.495	0.403	-0.537	0.593	0.441	0.662	-0.496
KRW	0.358	0.387	0.445	-0.825	-0.814	-0.244	0.591	-0.35	0.741	0.663	0.473	-0.25
INR	0.341	0.285	0.454	-0.774	-0.728	-0.183	0.387	-0.105	0.757	0.433	0.45	-0.249
TWD	-0.091	0.639	0.067	-0.437	-0.445	0.122	0.708	-0.027	0.548	0.785	0.02	0.186
MYR	-0.129	0.75	0.031	-0.6	-0.43	0.23	0.826	0.185	0.547	0.824	0.086	0.238
IDR	-0.161	0.816	0.136	-0.646	-0.459	0.124	0.911	0.088	0.563	0.96	0.136	0.287
JPY	-0.356	0.903	-0.267	-0.29	-0.116	0.503	1	0.351	0.36	0.917	-0.227	0.452
USGG10	-0.629	1	-0.541	-0.115	0.092	0.738	0.903	0.638	0.311	0.901	-0.553	0.692
NZD	-0.722	0.186	-0.748	0.594	0.67	0.651	-0.124	0.744	-0.453	-0.067	-0.736	0.638
AUD	-0.833	0.222	-0.909	0.779	0.909	0.807	-0.097	0.806	-0.526	-0.054	-0.88	0.762
PHP	-0.861	0.679	-0.814	0.391	0.562	0.851	0.495	0.789	-0.116	0.439	-0.789	0.862
GBP	-0.933	0.663	-0.89	0.291	0.554	0.873	0.363	0.893	-0.072	0.448	-0.889	0.918

0.887

0.452

0.864

-0.042

0.539

-0.909

-0.99 Source: Bloomberg

EUR

0.692

<u>Immedia</u>	te technic	cal suppo	ort and re	<u>sistance</u>	<u>levels</u>
·	S2	S1	Current	R1	R2
EUR-USD	1.1266	1.1500	1.1522	1.1583	1.1587
GBP-USD	1.2881	1.3000	1.3027	1.3100	1.3126
AUD-USD	0.7900	0.7946	0.7975	0.7989	0.8000
NZD-USD	0.7226	0.7300	0.7361	0.7367	0.7388
USD-CAD	1.2500	1.2578	1.2599	1.2600	1.3220
USD-JPY	111.19	111.74	111.88	111.90	112.00
USD-SGD	1.3642	1.3654	1.3680	1.3700	1.3825
EUR-SGD	1.5573	1.5700	1.5763	1.5800	1.5861
JPY-SGD	1.2096	1.2200	1.2228	1.2300	1.2373
GBP-SGD	1.7800	1.7806	1.7821	1.7900	1.7981
AUD-SGD	1.0855	1.0900	1.0909	1.0927	1.1000
Gold	1204.34	1234.63	1239.70	1248.34	1261.77
Silver	15.34	16.20	16.25	16.30	16.63
Crude	46.83	47.00	47.08	47.10	47.32

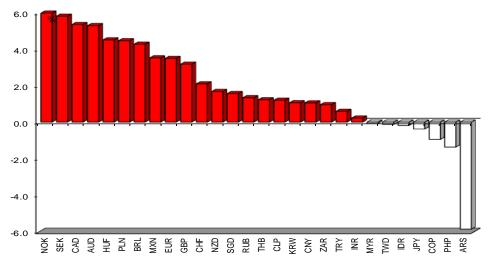
0.579

-0.914

0.267


Source: OCBC Bank

# FX performance: 1-month change agst USD



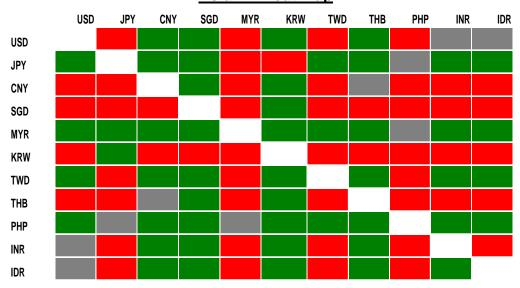
Source: Bloomberg





Source: OCBC Bank

## **Asia FX Heat Map**



Source: OCBC Bank



## **FX Trade Ideas**

_						uuc i	<u>acas</u>		
	Inception		B/S	Currency	Spot	Target S	top/Trailing Stop	Rationale	
	TACTICAL								
1	23-May-17		s	USD-CAD	1.3494	1.2400	1.2720	USD skepticism, sanguine risk appetite, supported crude	
2	28-Jun-17		В	USD-JPY	112.31	31 114.80 111.05		Yield differential argument supportive of the USD-JPY	
3	04-Jul-17		В	EUR-USD	1.1346	1.1550	1.1240	Draghi's change of stance in lat June may further fuel the EUR	
4	13-Jul-17		В	AUD-USD	0.7708	0.8015	0.7780	Vulnerable USD, improving risk appetite, supportive China data	
5	17-Jul-17		В	GBP-USD	1.3077	1.3355	1.2935	BOE rhetoric and vulnerable USD	
6	18-Jul-17		s	USD-SGD	1.3671	1.3535	1.3740	Vulnerable USD, implicit inflow for SGD	
	STRUCTURA	<b>L</b>							
7	09-May-17		В	GBP-USD	1.2927	1.3500	1.2535	USD skepticism, UK snap elections, positoning overhang, hawkish	
8	05-Jun-17	25-Jun-17 2M USD-SGD Put Spot ref: 1.3796; Strikes 1.3639; Exp: 03/08/17; Cost: 0.0.24%						Increasingly endemic USD weakness, +ve risk appetite	
9	12-Jul-17	Bullish 2M 1X1.5 EUR-USD Call Spread Spot ref: 1.1455; Strikes: 1.1492, 1.1724; Exp: 12/09/17; Cost: 0.46%						ECB transitioning to neutral, Fed wavering	
10	12-Jul-17 Bearish 2M 1X1.5 USD-CAD Put Spread Spot ref: 1.2664; Strikes: 1.2653, 1.2415; Exp: 15/09/17; Cost: 0.50%						Hawkish BOC being increasingly priced in		
	RECENTLY (	CLOSED TRAD	E IDEAS	3					
	Inception	Close	B/S	Currency	Spot		Close	Rationale	P/L (%)*
1	01-Jun-17	22-Jun-17	s	USD-JPY	111.00		111.16	Weak broad dollar disposition	-0.25
2	24-Apr-17	22-Jun-17		Bullish 2M 1) Spot ref: 1.08 Exp: 22/06/17		Deflating French risks, USD skepticism	+1.92**		
3	12-Jun-17	28-Jun-17	s	GBP-USD	1.2760		1.2915	UK politicy cuncertainty/limbo	
4	16-May-17	29-Jun-17	s	AUD-USD	0.7407		0.7670	Global reflation plays to continue to wobble?	-3.46
5	08-Jun-17	04-Jul-17	В	AUD-USD	0.7550		0.7620	Supportive Aussie GDP and China trade numbers, steady risk appetite	+0.93
	* realized *	of notional						Jan-Jun 2017 Return 2016 Return	

Source: OCBC Bank



This publication is solely for information purposes only and may not be published, circulated, reproduced or distributed in whole or in part to any other person without our prior written consent. This publication should not be construed as an offer or solicitation for the subscription, purchase or sale of the securities/instruments mentioned herein. Any forecast on the economy, stock market, bond market and economic trends of the markets provided is not necessarily indicative of the future or likely performance of the securities/instruments. Whilst the information contained herein has been compiled from sources believed to be reliable and we have taken all reasonable care to ensure that the information contained in this publication is not untrue or misleading at the time of publication, we cannot guarantee and we make no representation as to its accuracy or completeness, and you should not act on it without first independently verifying its contents. The securities/instruments mentioned in this publication may not be suitable for investment by all investors. Any opinion or estimate contained in this report is subject to change without notice. We have not given any consideration to and we have not made any investigation of the investment objectives, financial situation or particular needs of the recipient or any class of persons, and accordingly, no warranty whatsoever is given and no liability whatsoever is accepted for any loss arising whether directly or indirectly as a result of the recipient or any class of persons acting on such information or opinion or estimate. This publication may cover a wide range of topics and is not intended to be a comprehensive study or to provide any recommendation or advice on personal investing or financial planning. Accordingly, they should not be relied on or treated as a substitute for specific advice concerning individual situations. Please seek advice from a financial adviser regarding the suitability of any investment product taking into account your specific investment objectives, financial situation or particular needs before you make a commitment to purchase the investment product. OCBC and/or its related and affiliated corporations may at any time make markets in the securities/instruments mentioned in this publication and together with their respective directors and officers, may have or take positions in the securities/instruments mentioned in this publication and may be engaged in purchasing or selling the same for themselves or their clients, and may also perform or seek to perform broking and other investment or securities-related services for the corporations whose securities are mentioned in this publication as well as other parties generally.

Co.Reg.no.:193200032W